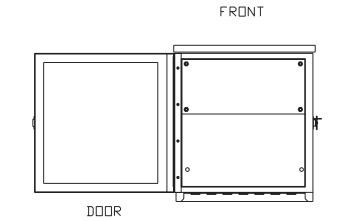
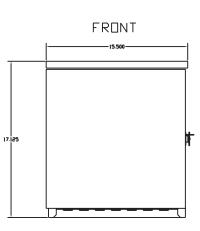


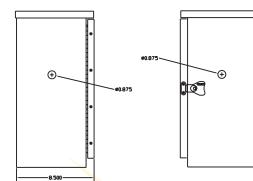
LCF-01W Battery Enclosure Fits 1 - 110 Ah Battery

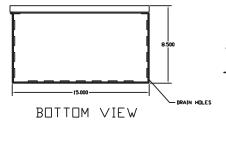


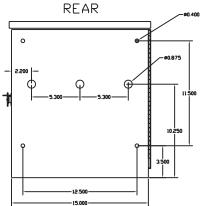


LEFT SIDE









Note:

- 1.13.5" x 6" aluminum back panel on 1/4" x 20" x 1-1/4" carriage bolts.
- 2. Hinged door with pad-lockable twist lock latch.
- 3. Pre-punched holes for attaching mounting brackets.
- 4. 2 7/8" knockouts for 1/2" conduit.
- 5.1-1/2" x 1/4" closed cell neoprene gasket around door.